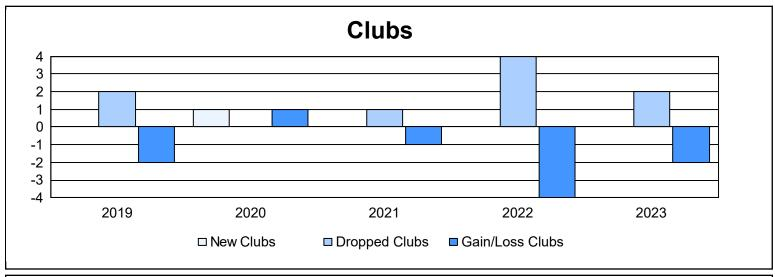
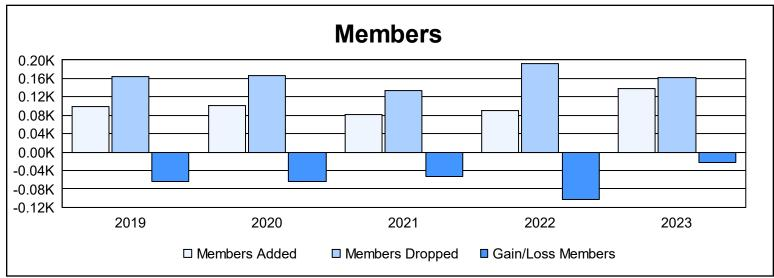
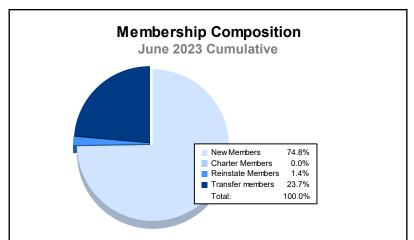
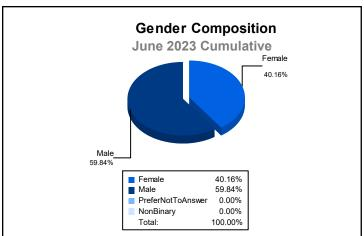
District 29 L As of June 2023 Cumulative

Year	New Clubs	Dropped Clubs	Gain/ Loss Clubs	New Members	Charter Members	Reinstate Members	Transfer Members	Total Member Added	Total Members Dropped	Gain/ Loss Members
2018-2019	0	2	-2	86	0	1	11	98	163	-65
2019-2020	1	0	1	53	45	2	1	101	166	-65
2020-2021	0	1	-1	67	2	7	6	82	134	-52
2021-2022	0	4	-4	74	1	12	3	90	193	-103
2022-2023	0	2	-2	104	0	2	33	139	162	-23
Average	0	2	-2	77	10	5	11	102	164	-62









MBR0065 Page 2 of 2 5/10/2024 0:29:07PM